

# RF Touch Controller Product Specifications



This product warranty is 1 years (exclude the artificial situation of

#### damaged or overload working)

Before installing this product, Please read this manual carefully. Ensure full understanding of this specification to avoid unnecessary damage and additional costs.



#### **Product Description**

RF touch controller adopts the advanced micro control unit, it is used for controlling a variety of lamp whose source of light is LED. For instance, point source of light, flexible light strip, wall washer lamp, glass curtain wall light and so on; it has many advantages such as touch remote control, easy connection and simplicity to use. Meanwhile, you can adjust brightness, static color choices and various dynamic changes in lighting effects through wireless touch remote control. And according to the actual need of customers, it can carry out jumpy changing, gradual changing, stroboflash and other effects of change.

#### **External Dimension**


#### **Controller:**



#### **Remote control:**



**Packing size** 




LED TECHNOLOGY

#### **Technical Parameters**

Working temperature	-20-60°C	
Supply voltage	12V~24V	
Output	3 channels	
Connecting mode	common anode	
External dimension	L127*W42*H33 (mm)	
Packing size	L135*W55*H40 (mm)	
Net weight	270g	
Gross weight	310g	
Output gray	256 levels (RGB each)	
Output current	<6A(each channel)	
Output power	12V:<144W, 24V:<288W	
Frequency of RF remote control	433.9MHz	

#### **Interface Specifications**

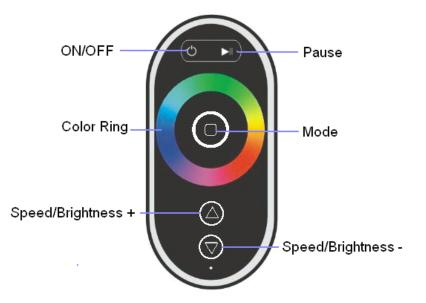
Power and Payload interface:



Adopt male and female connector with screw.

#### **Direction for use**

#### This product use RF touch control, with one color ring and 5 function buttons.





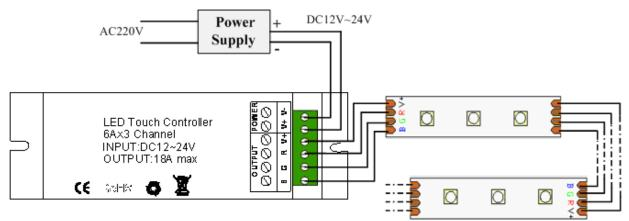
Name of key Instruction Remarks ON/OFF ON or OFF in any time Pause Pause or Continue The mode will go to next, when you touch Mode 21 modes in total. the key each time The Speed/Brightness will add, when you Speed for dynamic modes, Brightness Speed/Brightness + touch the key each time for static modes. The Speed/Brightness will subtract, when Speed for dynamic modes, Brightness Speed/Brightness you touch the key each time for static modes. Color Ring Touch any color which you want

#### 21modes in total as below:

No	Patterns	Remarks		
1	Static worm white	Drivetanoo is adjustable, speed is upadjustable		
2	Static cool white	Brightness is adjustable, speed is unadjustable		
3	White breath			
4	Seven-color jumpy changing			
5	Seven-color smooth			
6	Seven-color fade	Speed is adjustable, brightness is unadjustable		
7	R/B crossfade			
8	B/G crossfade			
9	G/R cross fade			

#### **Typical Applications**

#### **Application Circuit 1:**





- 1. Supply voltage of this product is DC12V~24V, never connect to others or AC220V.
- 2. Lead wire should be connected correctly according to grade that connecting diagram offers.
- 3. This product is not to overload;
- 4. Warranty of this product is two year, but exclude the artificial situation of damaged or overload working.



#### **Common Problems**

Problems	Possible cause	Solution
1. Lamp does not light after	Power cord is not properly	Connect the power cord properly
power	connected, or there is not output	or replay the power
	switching power supply	
	Lamp power cord is not	Connected lighting power cord
	connected or short circuit	
2. After connecting some of the	The connected load is too large,	Replace parts of components or
load the controller does not work	so that it has burned in some of	replace the controller
	the components of the controller	