

Inolux 5mm Full-Color Through Hole Lamp HV-5RGBXX Series

Official Product	HV-5RGBXX series	Customer Part No.		Data Sheet No.
	*********	*******		HV-5RGBXX series
Specifications are subject to change without notice. Data and drawings herein are copyrighted.		May 14, 2019	Version of 1.2	Page 1/11



DISCLAIMER

INOLUX reserves the right to make changes without further notice to any products herein to improve reliability, function or design. INOLUX does not assume any liability arising out of the application or use of any product or circuit described herein; neither does it convey any license under its patent rights, nor the rights of others.

LIFE SUPPORT POLICY

INOLUX's products are not authorized for use as critical components in life support devices or systems without the express written approval of the President of INOLUX or INOLUX INTERNATIONAL. As used herein:

- 1. Life support devices or systems are devices or systems which, (a) are intended for surgical implant into the body, or (b) support or sustain life, and (c) whose failure to perform when properly used in accordance with instructions for use provided in the labeling, can be reasonably expected to result in a significant injury of the user.
- 2. A critical component in any component of a life support device or system whose failure to perform can be reasonably expected to cause the failure of the life support device or system, or to affect its safety or effectiveness.

Official Product	HV-5RGBXX series	Customer Part No.		Data Sheet No.
	*********	*******		HV-5RGBXX series
Specifications are subject to change without notice. Data and drawings herein are copyrighted.		May 14, 2019	Version of 1.2	Page 2/11



Orderable Information



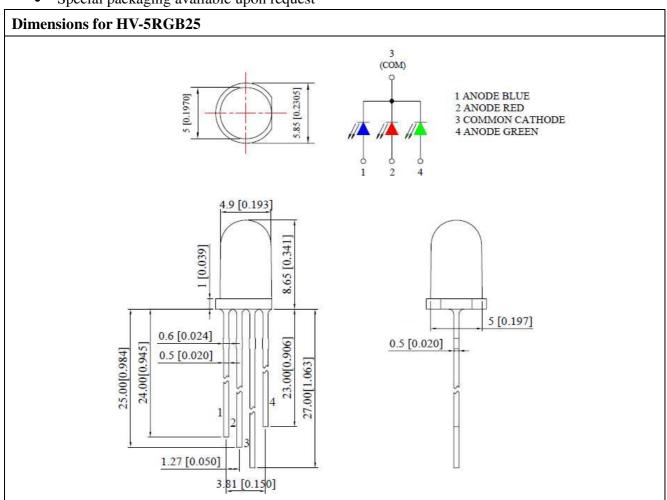
Series Name	Color Code	Viewing Angle	Customer Code
HV=	RGB=	25= 25°	YYYY =
Inolux Through	632nm AllnGaP Red	60= 60°	Customer code
Hole Lamp	520nm InGaN Green		
	470nm InGaN Blue		

Official Product	HV-5RGBXX series	Customer Part No.		Data Sheet No.
	*********	*******		HV-5RGBXX series
Specifications are subject to change without notice. Data and drawings herein are copyrighted.		May 14, 2019	Version of 1.2	Page 3/11



Features:

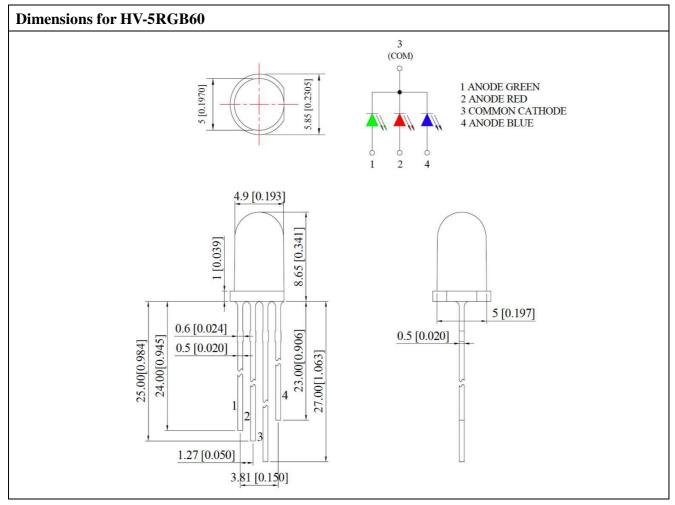
- Full-Color
- Popular 5mm through hole package
- White Clear Lens
- AllnGaP/InGaN technology
- Solid state reliability
- Special packaging available upon request



- -All Dimensions are in millimeters
- -Tolerance = \pm 0.25mm

Official Product	HV-5RGBXX series	Customer Part No.		Data Sheet No.
	*********	*******		HV-5RGBXX series
Specifications are subject to change without notice. Data and drawings herein are copyrighted.		May 14, 2019	Version of 1.2	Page 4/11





- -All Dimensions are in millimeters
- -Tolerance = \pm 0.25mm

Official Product	HV-5RGBXX series	Customer Part No.		Data Sheet No.
	*********	********		HV-5RGBXX series
Specifications are subject to change without notice. Data and drawings herein are copyrighted.		May 14, 2019	Version of 1.2	Page 5/11



Absolute Maximum Ratings at Ta=25C

Parameter	Symbol	AllnGaP	InGaN	Unit
Power Dissipation	Pd	65	95	mW
Reverse Voltage	Vr		5	V
Forward Current	IF	2	5	mA
Reverse Current	Ir	10		μΑ
Peak Current (1/10 Duty Cycle, 0.1ms pulse width)	IF (Peak)	100		mA
Operating Temperature Range	Topr	-40 to +80		° C
Storage Temperature Range	Tstg	-40 to +100		° C
Lead Soldering Temp	Tsol	260		° C

Official Product	HV-5RGBXX series	Customer Part No.		Data Sheet No.
	*********	*******		HV-5RGBXX series
Specifications are subject to change without notice. Data and drawings herein are copyrighted.		May 14, 2019	Version of 1.2	Page 6/11



Electrical and Optical Characteristic (@ 25 degree C)

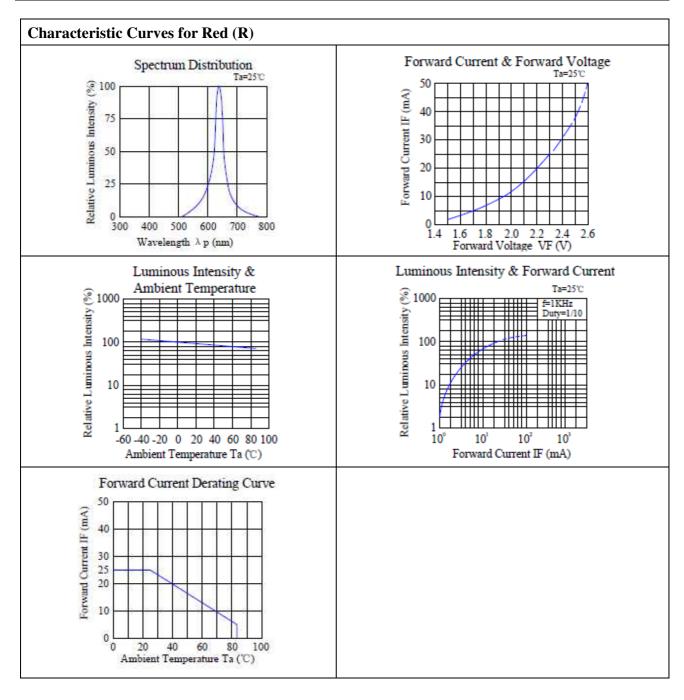
Parameter	R	G	В	Test Condition
Luminous Intensity:				
Min (mcd)	1600	2000	1000	If=20mA
Typ (mcd)	3200	4000	2000	If=20mA
Forward voltage (Vf)				
Тур	2.0	3.4	3.4	If=20mA
Max	2.6	3.8	3.8	If=20mA
Dominant Wavelength (nm)	624	525	470	If=20mA
Viewing Angle (Deg)	25	25	25	If=20mA

Parameter	R	G	В	Test Condition
Luminous Intensity:				
Min (mcd)	350	450	250	If=20mA
Typ (mcd)	600	1000	500	If=20mA
Forward voltage (Vf)				
Тур	2.0	3.4	3.4	If=20mA
Max	2.6	3.8	3.8	If=20mA
Dominant Wavelength (nm)	624	525	470	If=20mA
Viewing Angle (Deg)	60	60	60	If=20mA

[■] Brightness tolerance = +/- 10%

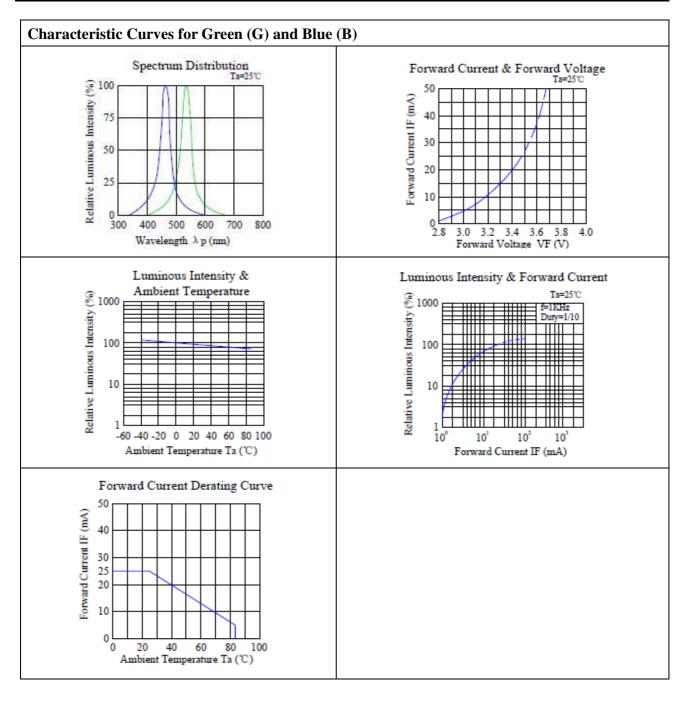
Official Product	HV-5RGBXX series	Customer Part No.		Data Sheet No.
	*********	*******		HV-5RGBXX series
Specifications are subject to change without notice. Data and drawings herein are copyrighted.		May 14, 2019	Version of 1.2	Page 7/11





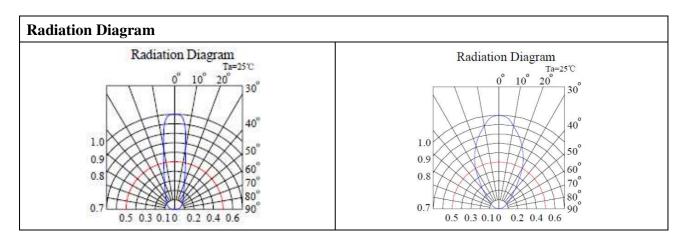
Official Product	HV-5RGBXX series	Customer Part No.		Data Sheet No.
	*********	*******		HV-5RGBXX series
Specifications are subject to change without notice. Data and drawings herein are copyrighted.		May 14, 2019	Version of 1.2	Page 8/11





Official Product	HV-5RGBXX series	Customer Part No.		Data Sheet No.
	*********	*******		HV-5RGBXX series
Specifications are subject to change without notice. Data and drawings herein are copyrighted.		May 14, 2019	Version of 1.2	Page 9/11





Official Product	HV-5RGBXX series	Customer Part No.		Data Sheet No.
	*********	********		HV-5RGBXX series
Specifications are subject to change without notice. Data and drawings herein are copyrighted.		May 14, 2019	Version of 1.2	Page 10/11



Revision History

Changes since last revision	Page	Version No.	Revision Date
Initial release for 5mm Full-Color Lamp		1.0	06-27-2013
Update HV-5RGB60 Dimension		1.1	07-21-2015
Update the Lens Spec.		1.2	05-14-2019

Official Product	HV-5RGBXX series	Customer Part No.		Data Sheet No.
	*********	********		HV-5RGBXX series
Specifications are subject to change without notice. Data and drawings herein are copyrighted.		May 14, 2019	Version of 1.2	Page 11/11

Mouser Electronics

Authorized Distributor

Click to View Pricing, Inventory, Delivery & Lifecycle Information:

Inolux:

HV-5RGB60 HV-5RGB25