


Anti-surge chip resistors

ESR series

Datasheet

Features

- 1) Exclusive resistive element pattern and laser trimming technology results in significantly improved surge resistance characteristics.
- 2)2kV to 5kV electrostatic discharge resistance.
- 3) Superior power ratings.
- 4) ROHM resistors have obtained ISO9001 / IATF16949 certification.
- 5) Corresponds to AEC-Q200.



Products list

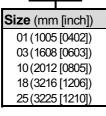
Part No.	Siz	Rated power		Limiting element	Temperature coefficient	Resistance tolerance	Resista	nce range	Operating temperature	Automotive grade
	(mm)	(inch)	(70°C) (W)	voltage (V)	(ppm/°C)	(%)	(Ω)	range (°C)	available
					±100	F(±1%)	10≦R≦976k	(E24/96 series)	55 ~ +155 -	
ESD04	1005	0400	0.20	F O	±100	F(±1%)	1M≦R≦2.2M	(E24 series)		Voo
ESR01	1005	0402	0.20	50	+500/-250	J(±5%)	1≦R≦9.1	(E24 series)		Yes
					±200	J(±5%)	10≦R≦10M	(E24 series)		
					±100	D(±0.5%)	10≦R≦1M	(E24/96 series)	55 ~ +155	Yes
ESR03	1608	0603	0.05	25 150	±200	F(±1%)	1≦ R< 10	(E24/96 series)		
ESRUS			0.23		±100	F(±1%)	10≦R≦10M	(E24/96 series)		
					±200	J(±5%)	1≦R≦10M	(E24 series)		
					±100	D(±0.5%)	10≦R≦1M	(E24/96 series)		
ESR10	2012	0805	0.40	150	±100	F(±1%)	1≦R≦10M	(E24/96 series)	-55 ~ +155	Yes
					±200	J(±5%)	1≦R≦10M	(E24 series)	1	
					±100	D(±0.5%)	10≦R≦1M	(E24/96 series)		
ESR18	3216	1206	0.5	200	±100	F(±1%)	1≦R≦10M	(E24/96 series)	-55 ~ +155	Yes
					±200	J(±5%)	1≦R≦10M	(E24 series)		
					±100	D(±0.5%)	10≦R≦1M	(E24/96 series)		
ESR25	3225	1210	0.66	200	±100	F(±1%)	1≦R≦10M	(E24/96 series)	-55 ~ +155	Yes
					±200	J(±5%)	1≦R≦10M	(E24 series)		

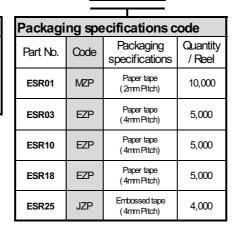
^{*} Design and specifications are subject to change without notice.

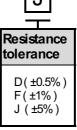
Carefully check the specification sheet supplied with the product before using or ordering it.

Part Number Description





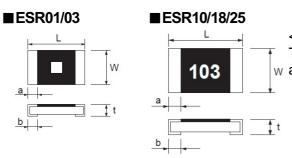




	1 0 0					
Ž	ominal resistance					
Resistance code, 3 or 4 digits.						
	Resistance Resistance tolerance code					
	D,F : 4 digits					
	J : 3 digits					
EX	,					
	$1\Omega = 1R00 \ (\pm 1\%)$					
	1R0 (±5%)					
	$10\Omega = 10R0 (\pm 0.5\%, \pm 1\%)$					
100 (±5%)						
	$1M\Omega = 1004 (\pm 0.5\%, \pm 1\%)$					
	105 (±5%)					

^{*} E24 : Standard products, E96 : Custom products.

•Chip resistor dimensions and markings



<Marking method>

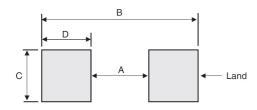
There are three or four digits used for the calculation number waccording to IEC code and "R" is used for the decimal point.

(Unit:mm)

Part No.	(mm)	(inch)	L	W	t	а	b	Marking existence
ESR01	1005	0402	1.00 ±0.05	0.50 ±0.05	0.35±0.05	0.20±0.10	0.25 ^{+0.05} _{-0.10}	No*
ESR03	1608	0603	1.60 ±0.10	0.80 ±0.10	0.45±0.10	0.30±0.20	0.30±0.20	No*
ESR10	2012	0805	2.00 ±0.10	1.25±0.10	0.55±0.10	0.30±0.20	0.40±0.20	Yes
ESR18	3216	1206	3.20 ±0.15	1.60 ±0.15	0.55±0.10	0.30±0.25	0.50±0.25	Yes
ESR25	3225	1210	3.20 ±0.15	2.50 ±0.15	0.55±0.10	0.30±0.25	0.50±0.25	Yes

*Only with square mark

● Land pattern example



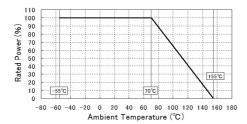
(Unit:mm)

Dimensions Part No.	А	В	С	D
ESR01	0.5	1.3	0.5	0.4
ESR03	1.0	2.0	0.8	0.5
ESR10	1.2	2.6	1.15	0.70
ESR18	2.2	4.0	1.5	0.9
ESR25	2.2	4.0	2.3	0.9

Derating curve

When the ambient temperature exceeds 70°C, power dissipation must be adjusted according to the derating curve below.

■ESR 01 / 03 / 10 / 18 / 25



Characteristics

Test items	Guaranteed Value	Test conditions		
Resistance	See P.1	20°C		
Variation of resistance with temperature	See P.1	Measurement: +25/-55, +25/+125°C		
Overload	±(2.0%+0.1Ω)	Test voltage is the smaller one of ① or ② ①Rated voltage(current)×2.5,(ESR03/10/18/25) 2s Rated voltage(current)×2.0,(ESR01) 2s ②Maximum overload voltage ※		
A new uniform coating of minimum of Solderability 95% of the surface being immersed and no soldering damage.		Rosin-ethanol solution(25% mass) Soldering condition: 245±5°C Duration of immersion: 2.0±0.5s		
Resistance to soldering heat	$\pm (1.0\% + 0.05\Omega)$ No remarkable abnormality on the appearance.	Soldering condition: 260±5°C Duration of immersion: 10±1s		
Rapid change of temperature	±(1.0%+0.05Ω)	Test temp: -55°C ~+125°C 5cycles		
Damp heat, steady state	±(3.0%+0.1Ω)	40°C, 93%(Relative humidity) Test time: 1,000h		
Endurance at 70°C	±(3.0%+0.1Ω)	Rated voltage(current),70°C 1.5h:ON-0.5h:OFF Test time: 1,000h		
Endurance	±(3.0%+0.1Ω)	155°C Test time: 1000h		
Resistance to solvent	±(1.0%+0.05Ω)	23±5°C _E0057 Solvent: 2-propanol		
Bend strength of the end face plating	$\pm (1.0\% + 0.05\Omega)$ Without mechanical damage such as breaks.	-		
Static electric characteristics	±(5.0% + 0.05Ω)	EIAJ ED-4701/300 Test method 304 Voltage: 2kV(ESR01) 3kV(ESR03/10/18) 5kV(ESR25) C: 100pF R: 1.5kΩ Apply cycle: Once		

Compliance Standard(s): IEC60115-8

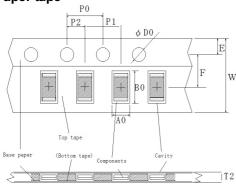
※Maximum overload voltage (Test voltage)

1	E0D04	FORM		E0D40	FODOS
	ESR01	ESR03	ESR10	ESR18	ESR25
	100V	200V	200V	400V	400V



Tape dimensions

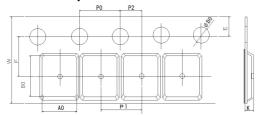
■Paper tape



					(Unit:mm)
Part No.	W	F	Е	A0	B0
ESR01	8.0±0.3	3.5±0.05	1.75±0.1	0.7±0.1	1.2±0.1
ESR03	8.0±0.3	3.5±0.05	1.75±0.1	1.1±0.1	1.9±0.1
ESR10	8.0±0.3	3.5±0.05	1.75±0.1	-0.1	2.4 ^{+0.2} -0.1
ESR18	8.0±0.3	3.5±0.05	1.75±0.1	1.95 ^{+0.1} -0.05	3.5 ^{+0.15} _{-0.05}

Part No.	D0	P0	P1	P2	T2
ESR01	Ф1.5 ^{+0.1}	4.0±0.1	2.0±0.05	2.0±0.05	MAX1.1
ESR03	Ф1.5 ^{+0.1}	4.0±0.1	4.0±0.1	2.0±0.05	MAX1.1
ESR10	Ф1.5 ^{+0.1}	4.0±0.1	4.0±0.1	2.0±0.05	MAX1.1
ESR18	Ф1.5 ^{+0.1}	4.0±0.1	4.0±0.1	2.0±0.05	MAX1.1

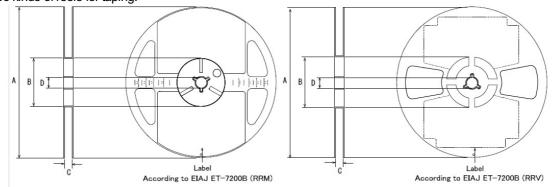
■Embossed tape



	_				(Unit:mm)
Part No.	W	F	Е	A0	B0
	8.0±0.3	3.5±0.05	1.75±0.1	3.0±0.1	3.5±0.1
ESR25	D0	P0	P1	P2	T2
	Ф1.5 ^{+0.1}	4.0±0.1	4.0±0.1	2.0±0.05	MAX1.1

•Reel dimensions

Using two kinds of reels for taping.



				(Unit:mm)
Part No.	А	В	С	D
ESR01				
ESR03	0	.4	14.0	
ESR10	Ф180 ⁰ -1.5	Ф60 0	9 +1.0	Ф13±0.2
ESR18	-1.5			
ESR25				

Notice

Precaution on using ROHM Products

1. If you intend to use our Products in devices requiring extremely high reliability (such as medical equipment (Note 1), aircraft/spacecraft, nuclear power controllers, etc.) and whose malfunction or failure may cause loss of human life, bodily injury or serious damage to property ("Specific Applications"), please consult with the ROHM sales representative in advance. Unless otherwise agreed in writing by ROHM in advance, ROHM shall not be in any way responsible or liable for any damages, expenses or losses incurred by you or third parties arising from the use of any ROHM's Products for Specific Applications.

(Note1) Medical Equipment Classification of the Specific Applications

(1 toto 1) illouidui E	mo / ippnoationo		
JAPAN	USA	EU	CHINA
CLASSⅢ	CLASSIII	CLASS II b	CLASSⅢ
CLASSIV	CLASSIII	CLASSⅢ	CLASSIII

- 2. ROHM designs and manufactures its Products subject to strict quality control system. However, semiconductor products can fail or malfunction at a certain rate. Please be sure to implement, at your own responsibilities, adequate safety measures including but not limited to fail-safe design against the physical injury, damage to any property, which a failure or malfunction of our Products may cause. The following are examples of safety measures:
 - [a] Installation of protection circuits or other protective devices to improve system safety
 - [b] Installation of redundant circuits to reduce the impact of single or multiple circuit failure
- 3. Our Products are not designed under any special or extraordinary environments or conditions, as exemplified below. Accordingly, ROHM shall not be in any way responsible or liable for any damages, expenses or losses arising from the use of any ROHM's Products under any special or extraordinary environments or conditions. If you intend to use our Products under any special or extraordinary environments or conditions (as exemplified below), your independent verification and confirmation of product performance, reliability, etc, prior to use, must be necessary:
 - [a] Use of our Products in any types of liquid, including water, oils, chemicals, and organic solvents
 - [b] Use of our Products outdoors or in places where the Products are exposed to direct sunlight or dust
 - [c] Use of our Products in places where the Products are exposed to sea wind or corrosive gases, including Cl₂, H₂S, NH₃, SO₂, and NO₂
 - [d] Use of our Products in places where the Products are exposed to static electricity or electromagnetic waves
 - [e] Use of our Products in proximity to heat-producing components, plastic cords, or other flammable items
 - [f] Sealing or coating our Products with resin or other coating materials
 - [g] Use of our Products without cleaning residue of flux (Exclude cases where no-clean type fluxes is used. However, recommend sufficiently about the residue.); or Washing our Products by using water or water-soluble cleaning agents for cleaning residue after soldering
 - [h] Use of the Products in places subject to dew condensation
- 4. The Products are not subject to radiation-proof design.
- 5. Please verify and confirm characteristics of the final or mounted products in using the Products.
- 6. In particular, if a transient load (a large amount of load applied in a short period of time, such as pulse, is applied, confirmation of performance characteristics after on-board mounting is strongly recommended. Avoid applying power exceeding normal rated power; exceeding the power rating under steady-state loading condition may negatively affect product performance and reliability.
- 7. De-rate Power Dissipation depending on ambient temperature. When used in sealed area, confirm that it is the use in the range that does not exceed the maximum junction temperature.
- 8. Confirm that operation temperature is within the specified range described in the product specification.
- 9. ROHM shall not be in any way responsible or liable for failure induced under deviant condition from what is defined in this document.

Precaution for Mounting / Circuit board design

- 1. When a highly active halogenous (chlorine, bromine, etc.) flux is used, the residue of flux may negatively affect product performance and reliability.
- 2. In principle, the reflow soldering method must be used on a surface-mount products, the flow soldering method must be used on a through hole mount products. If the flow soldering method is preferred on a surface-mount products, please consult with the ROHM representative in advance.

For details, please refer to ROHM Mounting specification

Precautions Regarding Application Examples and External Circuits

- 1. If change is made to the constant of an external circuit, please allow a sufficient margin considering variations of the characteristics of the Products and external components, including transient characteristics, as well as static characteristics.
- 2. You agree that application notes, reference designs, and associated data and information contained in this document are presented only as guidance for Products use. Therefore, in case you use such information, you are solely responsible for it and you must exercise your own independent verification and judgment in the use of such information contained in this document. ROHM shall not be in any way responsible or liable for any damages, expenses or losses incurred by you or third parties arising from the use of such information.

Precaution for Electrostatic

This Product is electrostatic sensitive product, which may be damaged due to electrostatic discharge. Please take proper caution in your manufacturing process and storage so that voltage exceeding the Products maximum rating will not be applied to Products. Please take special care under dry condition (e.g. Grounding of human body / equipment / solder iron, isolation from charged objects, setting of lonizer, friction prevention and temperature / humidity control).

Precaution for Storage / Transportation

- 1. Product performance and soldered connections may deteriorate if the Products are stored in the places where:
 - [a] the Products are exposed to sea winds or corrosive gases, including Cl₂, H₂S, NH₃, SO₂, and NO₂
 - [b] the temperature or humidity exceeds those recommended by ROHM
 - [c] the Products are exposed to direct sunshine or condensation
 - [d] the Products are exposed to high Electrostatic
- Even under ROHM recommended storage condition, solderability of products out of recommended storage time period
 may be degraded. It is strongly recommended to confirm solderability before using Products of which storage time is
 exceeding the recommended storage time period.
- 3. Store / transport cartons in the correct direction, which is indicated on a carton with a symbol. Otherwise bent leads may occur due to excessive stress applied when dropping of a carton.
- 4. Use Products within the specified time after opening a humidity barrier bag. Baking is required before using Products of which storage time is exceeding the recommended storage time period.

Precaution for Product Label

A two-dimensional barcode printed on ROHM Products label is for ROHM's internal use only.

Precaution for Disposition

When disposing Products please dispose them properly using an authorized industry waste company.

Precaution for Foreign Exchange and Foreign Trade act

Since concerned goods might be fallen under listed items of export control prescribed by Foreign exchange and Foreign trade act, please consult with ROHM in case of export.

Precaution Regarding Intellectual Property Rights

- 1. All information and data including but not limited to application example contained in this document is for reference only. ROHM does not warrant that foregoing information or data will not infringe any intellectual property rights or any other rights of any third party regarding such information or data.
- 2. ROHM shall not have any obligations where the claims, actions or demands arising from the combination of the Products with other articles such as components, circuits, systems or external equipment (including software).
- 3. No license, expressly or implied, is granted hereby under any intellectual property rights or other rights of ROHM or any third parties with respect to the Products or the information contained in this document. Provided, however, that ROHM will not assert its intellectual property rights or other rights against you or your customers to the extent necessary to manufacture or sell products containing the Products, subject to the terms and conditions herein.

Other Precaution

- 1. This document may not be reprinted or reproduced, in whole or in part, without prior written consent of ROHM.
- 2. The Products may not be disassembled, converted, modified, reproduced or otherwise changed without prior written consent of ROHM.
- In no event shall you use in any way whatsoever the Products and the related technical information contained in the Products or this document for any military purposes, including but not limited to, the development of mass-destruction weapons.
- 4. The proper names of companies or products described in this document are trademarks or registered trademarks of ROHM, its affiliated companies or third parties.

Notice-PAA-E Rev.004

General Precaution

- 1. Before you use our Products, you are requested to care fully read this document and fully understand its contents. ROHM shall not be in an y way responsible or liable for failure, malfunction or accident arising from the use of a ny ROHM's Products against warning, caution or note contained in this document.
- 2. All information contained in this docume nt is current as of the issuing date and subject to change without any prior notice. Before purchasing or using ROHM's Products, please confirm the latest information with a ROHM sale s representative.
- 3. The information contained in this doc ument is provided on an "as is" basis and ROHM does not warrant that all information contained in this document is accurate an d/or error-free. ROHM shall not be in an y way responsible or liable for any damages, expenses or losses incurred by you or third parties resulting from inaccuracy or errors of or concerning such information.

Notice – WE © 2015 ROHM Co., Ltd. All rights reserved. Rev.001

Mouser Electronics

Authorized Distributor

Click to View Pricing, Inventory, Delivery & Lifecycle Information:

ROHM Semiconductor:

```
ESR18EZPJ511 ESR18EZPJ560 ESR18EZPJ620 ESR18EZPJ680 ESR18EZPJ561 ESR18EZPJ562
ESR25JZPJ123 ESR25JZPJ200 ESR03EZPJ7R5 ESR18EZPJ161 ESR18EZPJ514 ESR25JZPJ2R4
ESR25JZPJ362 ESR25JZPJ751 ESR03EZPJ910 ESR10EZPJ3R6 ESR03EZPJ3R9 ESR03EZPJ621
ESR01MZPJ100 ESR18EZPJ274 ESR03EZPJ3R6 ESR03EZPJ510 ESR10EZPF22R0 ESR18EZPJ131
ESR03EZPJ2R7 ESR03EZPJ822 ESR03EZPJ750 ESR10EZPF4703 ESR10EZPJ124 ESR10EZPJ303
ESR25JZPJ164 ESR03EZPJ430 ESR01MZPJ103 ESR03EZPJ243 ESR03EZPJ4R7 ESR03EZPJ624
ESR01MZPJ241 ESR03EZPJ513 ESR10EZPJ154 ESR10EZPJ3R0 ESR18EZPJ205 ESR03EZPJ270
ESR03EZPJ303 ESR03EZPJ394 ESR03EZPJ154 ESR03EZPJ240 ESR03EZPJ361 ESR03EZPJ434
ESR03EZPJ271 ESR03EZPJ5R6 ESR03EZPJ122 ESR03EZPJ183 ESR03EZPF1802 ESR03EZPJ203
ESR01MZPJ105 ESR01MZPJ222 ESR10EZPJ115 ESR25JZPJ114 ESR03EZPJ3R0 ESR01MZPJ181
ESR01MZPJ200 ESR01MZPJ681 ESR18EZPJ151 ESR25JZPJ431 ESR25JZPJ472 ESR03EZPJ302
ESR03EZPJ470 ESR03EZPJ5R1 ESR03EZPJ680 ESR10EZPJ163 ESR03EZPJ2R4 ESR25JZPJ270
ESR03EZPJ3R3 ESR03EZPJ9R1 ESR18EZPJ820 ESR03EZPJ184 ESR03EZPJ390 ESR03EZPJ393
ESR01MZPJ101 ESR25JZPJ243 ESR25JZPF3303 ESR03EZPJ1R8 ESR25JZPJ393 ESR03EZPJ272
ESR18EZPJ275 ESR10EZPF1R00 ESR03EZPJ824 ESR03EZPJ514 ESR03EZPJ224 ESR03EZPJ560
ESR03EZPJ821 ESR18EZPJ3R0 ESR03EZPJ360 ESR03EZPJ332 ESR03EZPJ820 ESR10EZPF3900
ESR18EZPJ242 ESR18EZPJ334 ESR03EZPJ242 ESR03EZPJ2R0
```