RM35TF30





Main

Range of product	Zelio Control
Product or component type	Modular measurement and control relays
Relay type	Multifunction control relay
Product specific application	For 3-phase supply
Relay name	RM35TF
Relay monitored parameters	Asymmetry Phase failure detection Phase sequence Undervoltage and overvoltage in window mode
Time delay type	Adjustable 0.110 s, +/- 10 % of the full scale value
Switching capacity in VA	1250 VA
Measurement range	208480 V voltage AC

Complementary

Reset time	<= 1500 ms at 480 V	
Maximum switching voltage	250 V AC 250 V DC	
Minimum switching current	10 mA at 5 V DC	
Maximum switching current	5 A AC 5 A DC	
Supply voltage limits	194528 V AC, 3 phases	
Control circuit voltage limits	- 12 % + 10 % Un	
Power consumption in VA	022 VA at 400 V AC 50 Hz	
Voltage detection threshold	< 194 V	
Control circuit frequency	5060 Hz +/- 10 %	
Output contacts	2 C/O	
Nominal output current	5 A	
Measurement voltage limits	176528 V AC	
Hysteresis	2 %	
Run-up delay at power-up	<= 650 ms	
Measuring cycle	<= 140 ms measurement cycle as true rms value	
Threshold adjustment voltage	+2+10 % in the range 480 V AC +2+20 % in the range 220440 V AC -122 % in the range 220 V AC 220 % of Un selected -202 % in the range 380480 V AC	
Voltage range	220480 V phase to phase	
Adjustment of asymmetry threshold	515 % of Un selected	
Repeat accuracy	0.3 % time delay 0.5 % input and measurement circuit	
Measurement error	< 1 % over the whole range with voltage variation 0.05 %/°C with temperature variation	
Response time	< 200 ms in the event of a fault	
Marking	CE	
Overvoltage category	III conforming to IEC 60664-1	
Insulation resistance	> 500 MOhm at 500 V DC conforming to IEC 60255-5 > 500 MOhm at 500 V DC conforming to IEC 60664-1	
[Ui] rated insulation voltage	400 V conforming to IEC 60664-1	
Supply frequency	50/60 Hz +/- 10 %	

Operating position	Any position without
Connections - terminals	Screw terminals 1 x 0.51 x 4 mm² - AWG 20AWG 11, solid cable without cable end Screw terminals 2 x 0.52 x 2.5 mm² - AWG 20AWG 14, solid cable without cable end Screw terminals 1 x 0.21 x 2.5 mm² - AWG 24AWG 12, flexible cable with cable end Screw terminals 2 x 0.22 x 1.5 mm² - AWG 24AWG 16, flexible cable with cable end
Tightening torque	5.318.85 lbf.in (0.61 N.m) conforming to IEC 60947-1
Housing material	Self-extinguishing plastic
Local signalling	LED green power ON LED yellow relay ON LED yellow fault
Mounting support	35 mm symmetrical DIN rail conforming to EN/IEC 60715
Electrical durability	100000 cycles
Mechanical durability	<= 30000000 cycles
Operating rate	<= 360 operations/hour under full load
Utilisation category	AC-12 conforming to IEC 60947-5-1 AC-13 conforming to IEC 60947-5-1 AC-14 conforming to IEC 60947-5-1 AC-15 conforming to IEC 60947-5-1 DC-12 conforming to IEC 60947-5-1 DC-13 conforming to IEC 60947-5-1
Safety reliability data	MTTFd = 399.5 years B10d = 360000
Width	1.38 in (35 mm)
Product weight	0.29 lb(US) (0.13 kg)

Environment

electromagnetic compatibility	Emission standard for industrial environments conforming to EN/IEC 61000-6-4 Emission standard for residential, commercial and light-industrial environments conforming to EN/IEC 61000-6-3 Immunity for industrial environments conforming to EN/IEC 61000-6-2
standards	EN/IEC 60255-1
product certifications	CSA C-Tick GL GOST UL
directives	89/336/EEC - electromagnetic compatibility 73/23/EEC - low voltage directive
ambient air temperature for storage	-40158 °F (-4070 °C)
ambient air temperature for operation	-4122 °F (-2050 °C)
relative humidity	95 % at 131 °F (55 °C) conforming to IEC 60068-2-30
vibration resistance	0.35 mm (f = 557.6 Hz) conforming to IEC 60068-2-6 1 gn (f = 57.6150 Hz) conforming to IEC 60255-21-1
shock resistance	15 gn 11 ms conforming to IEC 60255-21-1
IP degree of protection	IP20(terminals) conforming to IEC 60529 IP30 (casing) conforming to IEC 60529
pollution degree	3 conforming to IEC 60664-1
dielectric test voltage	2 kV 1 min AC 50 Hz
non-dissipating shock wave	4 kV

Offer Sustainability

Green Premium product	Green Premium product
Compliant - since 0701 - Schneider Electric declaration of conformity	Compliant - since 0701 - Schneider Electric declaration of conformity
Reference not containing SVHC above the threshold	Reference not containing SVHC above the threshold
Available	Available
Available	Available
WARNING: This product can expose you to chemicals including:	WARNING: This product can expose you to chemicals including:



For more information go to www.p65warnings.ca.gov

For more information go to www.p65warnings.ca.gov

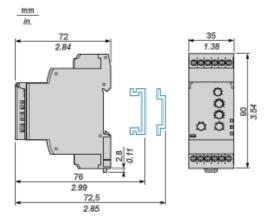
Contractual warranty

Warranty period

18 months

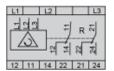
Multifunction 3-Phase Supply Control Relays

Dimensions and Mounting



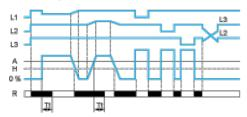
Multifunction 3-Phase Supply Control Relays

Wiring Diagram

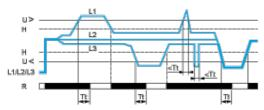


Function Diagrams

Phase Sequence Control, Phase Failure Detection (U measured < 0.7 x nominal supply voltage) and Asymmetry Detection



Control of Overvoltage and Undervoltage in Window Mode



Legend

A Asymmetry thershold

Tt Time delay after crossing of threshold

H Hysteresis

U> Overvoltage threshold

U< Undervoltage threshold

L1, L2, L3 Phases of the supply voltage monitored

R Output relay



Relay status: black color = energized.

Mouser Electronics

Authorized Distributor

Click to View Pricing, Inventory, Delivery & Lifecycle Information:

Schneider Electric: RM35TF30